## RL/RI I

Ask and answer questions about key details in a text.



## RL<sub>2</sub>

Retell stories, including key details, and identify main idea.



## RI 2

Identify the main topic and retell key details.



RL<sub>3</sub>

Describe characters, settings, and major events using key details.



RI<sub>3</sub>

Describe how people, events, or ideas are related.



RL 4

Find words that tell about feelings or the senses.



RI 4

Ask and answer questions to understand new words.




RL 5

Identify differences between fiction and non-fiction texts.

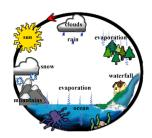


RI5

Know and use various text features.








RL<sub>6</sub>

Identify who is telling a story at various points in a text.



RI 6

Distinguish information from pictures or from words.



**RL 7** 

Use pictures and key details to tell about characters, setting or events.

**RI 7** 

Use pictures and key details to describe main ideas.



RI8

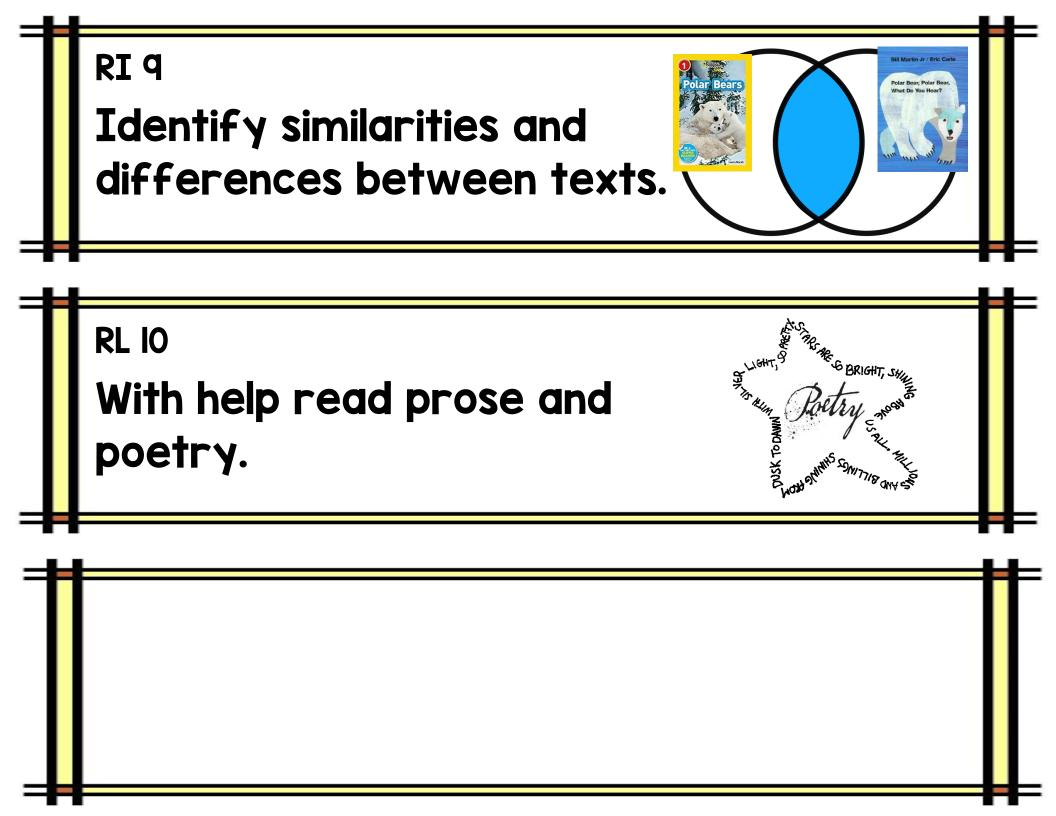
Find the reasons an author gives to support an idea in the text.



RL 9

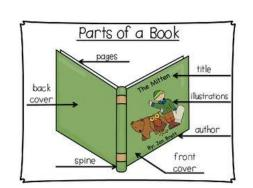
Compare and contrast the experiences of characters.





RF I

Understand organization and basic features of print.




RF I a

Recognize features of a sentence.



RF 2 (phonemic awareness)

Understand spoken words, syllables, and sounds.



RF<sub>3</sub> Know phonics and word analysis skills to decode words. RF 4 Read with accuracy and fluency for comprehension.

# W I - Opinion

Introduce a topic, state an opinion, supply a reason, and provide closure.



W 2 - Informative/ Explanatory Name a topic, supply some facts, and provide closure.



## W 3 - Narrative

Recount at least 2 sequenced events, provide details, use temporal words, and provide closure.



**W** 5

With help focus on a topic, respond to peer questions and suggestions, and add details to strengthen writing.



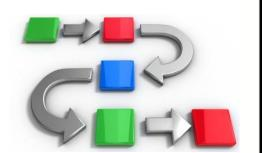
**W** 6

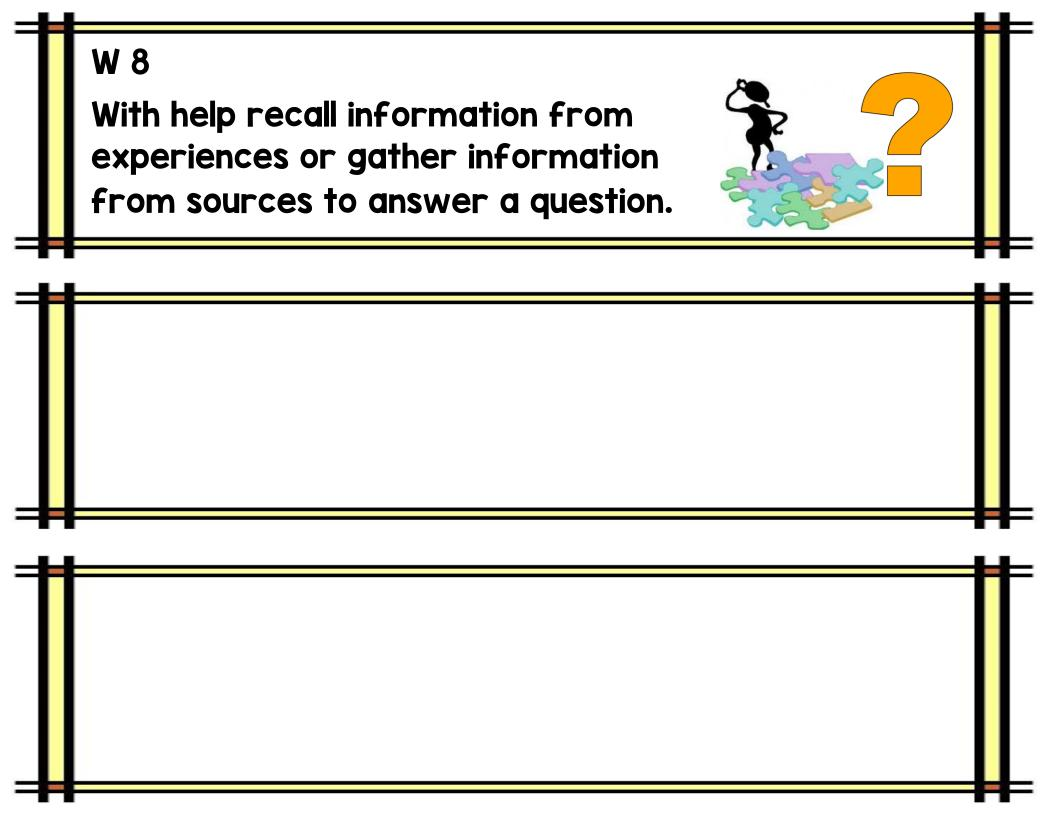
With help including peer collaboration, use digital tools to produce and publish writing.



W 7


Participate in shared research and writing like sequencing directions.





### SL I

Participate in collaborative conversations in small and larger groups.



## SL<sub>2</sub>

Ask and answer questions about key details in a text read aloud or through other media.



## **SL 3**

Ask and answer questions about what a speaker says to gather additional information or clarify something.



## **SL 4**

Describe people, places, things, and events with relevant details, expressing ideas and feelings clearly.





### SL 5

Add drawings or other visual displays to descriptions when appropriate to clarify ideas, thoughts, and feelings.




## **SL** 6

Produce complete sentences when appropriate.



#### L

Demonstrate command of the conventions of English grammar and usage when writing or speaking.



#### L 2

Demonstrate command of capitalization, punctuation, and spelling when writing.



### L 4

Determine or clarify the meaning of unknown and multiple-meaning words and phrases.



